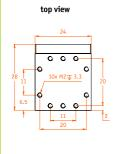
ANPz101eXT12/NUM(+) closed loop, linear, vertical stepper positioner with optoelectronic encoder and extended travel range

Technical Specifications

travel mechanism	inertial piezo drive	
Size and Dimensions		
footprint; height	24 x 24; 32 mm	
maximum size	24 x 24; 44 mm	
weight	80 g	
Coarse Positioning Mode	@ 300 K	
input voltage range	060V	
typical actuator capacitance	1.60 μF	
travel range (step mode)	12 mm	
typical minimum step size	50 nm	
maximum drive velocity	≈ 3 mm/s	
Fine Positioning Mode	@ 300 K	
input voltage range	0 100 V	
fine positiong range	07.5 μm	
fine positioning resolution	sub-nm	
Materials (non-magnetic)		
positioner body	titanium (upgrade option: copper beryllium)	
actuator	PZT ceramics	
connecting wires	insulated twisted pair, copper	
Load (@ ambient conditions)	mounting orientation: axis vertical	
maximum load	2 N (200 g)	
maximum dynamic force along the axis	5 N	
Mounting		
from the top	2 through holes dia 2.2 mm, cntrbr. f. M2	
from the bottom	2 threads M2.5 x 3.4 mm	
load on top	10 threads M2 x 3.3 mm	
Article Numbers		
/RT version	1005152	
/HV version	#	
/UHV version	#	

ANC350 piezo positioning controller		ANC350/NUM	
Working Conditions			
mounting orientation		axis vertical	
magnetic field range		07T	
temperature range (/RT, /HV, /UHV)		0100 °C	
max. bake out temperature (/UH)	/,/LT/UHV)	150 °C	
minimum pressure (/RT)		1E-4 mbar	
minimum pressure (/HV)		1E-8 mbar	
minimum pressure (/UHV)		5E-11 mbar	
Position Encoder			
readout mechanism			sensor:/NUM & /NUM+/(U)H\
sensor power (when measuring)		300 mW	
encoded travel range		full travel	
wavelength of illumination		870 nm	
sensor resolution		10 nm	
repeatability		150 nm	
linearity (over full travel)		< 0.01 %	
absolute accuracy		< 0.1 % of trave	el range
Connectors and Feedthroughs	/RT Versions		all /HV, /UHV Versions
connector type	14-pole conn	ector	15-pin D-Sub connector
electrical feedthrough solution			VFT/HV, VFT/UHV

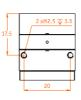
Technical Drawings



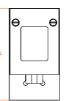
inner position



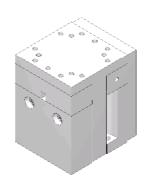
bottom view



outer position



3D view





All rights, including rights created by patent grant or registration of a utility model or design as well as rights of technical modifications are reserved. Delivery subject to availability. Designations may be trademarks, the use of which by third parties for their own purposes may violate the rights of the trademark owners. © attocube systems AG 2001-2016. Issued 2016/1